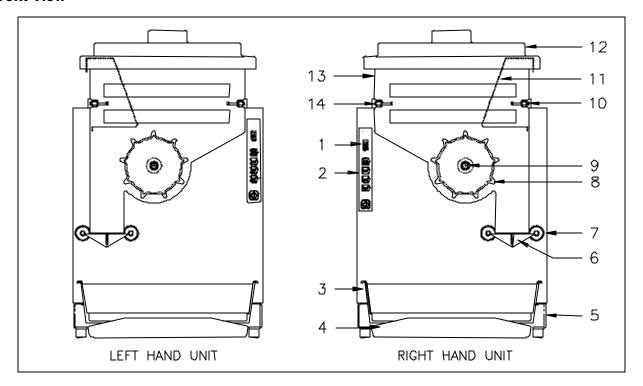
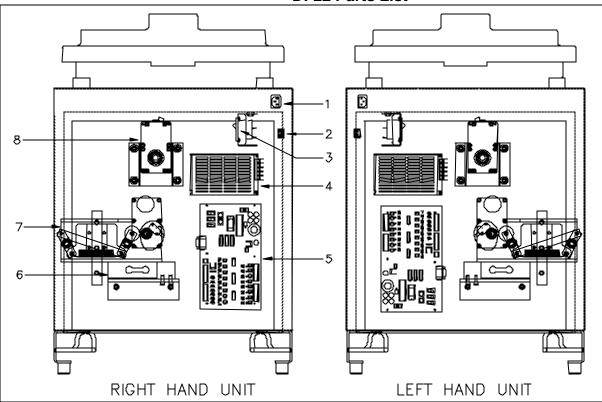
Component Identification Front View



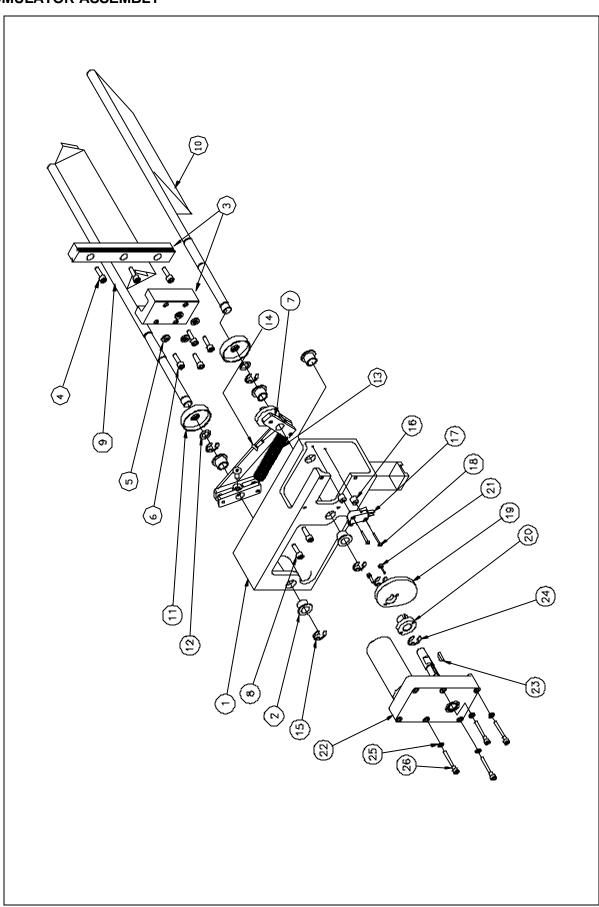
ITEM	P/N	DESCRIPTION	NO.	DETAILS
1	290055	Main Power On/Off Switch	1	Disconnects main A.C. power.
		(Note: Original red On/Off Switch:		
		must replace control panel assembly		
		if switch fails. Page 5)		
2	203276	Control Panel	1	Controls Dispenser Functions
3	203214	Fry Basket Pan	1	Holds Fry baskets.
4	203357	Drip Tray		Collects waste from basket cycles.
5	203237	Cabinet Base Leg (left)	1	Cabinet base.
	203209	Cabinet Base Leg (right)	1	Cabinet base.
	203204	Cabinet Base Feet	4	Base Feet.
6	203253	Accumulator Door, Right	1	Weighs and dispenses fries.
	203254	Accumulator Door, Left	1	
7	203256	Accumulator Door Shaft Collar	2	Protects inner cabinet from contamination.
8	202366	Hopper Drum	1	Turns to dispense fries from the Hopper.
9	203380	Drum Shaft	1	Connects Drum to Drum Motor assembly.
	203240	Drum Shaft Collar	1	Protects inner cabinet from contamination.
10	202885	Hopper Support Bar, Right	1	Secures and positions the Hopper to the
				Dispenser.
11	203267	Fry Diverter	1	Aids in controlling Fry dispensing.
12,13	203298	Hopper and Lid (right side	1	Holds frozen fries for dispensing.
		dispense)		
	203414	Hopper and Lid (left side		
		dispense)		
14	202884	Hopper Support Bar, Left	1	Secures and positions the Hopper to the
				Dispenser.
OPT.	291050	Fry Basket (Blue Handle)		



Rear View

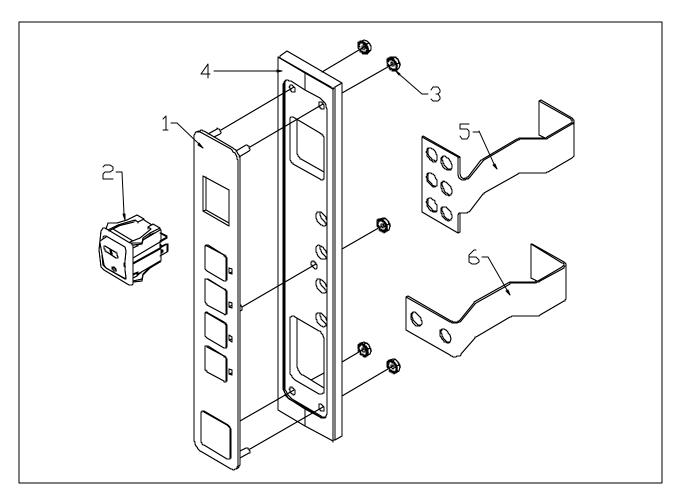
ITEM	P/N	DESCRIPTION	QTY.	DETAILS
1	202881	Power Cord Inlet		Chassis connector for the power cord.
	203425	Power Cord - Domestic	1	Main power from wall outlet.
	203434	Power Cord - Australia	1	
	203431	Power Cord - Britain	1	
		Power Cord - Europe	1	
	203280	Cord Clamp	1	
	213129	Cord Clamp Screws	2	
2	290055	Front Panel On/Off Switch (Black)	1	Disconnects main A.C. power.
		(Note: Original red On/Off Switch: must		
		replace control panel assembly if switch		
		fails. Page 5)	1	
3	203265	Main Circuit Breaker		Main A.C. circuit breaker.
4	202793	Power Supply, Universal Input, 24VDC	1	Provides 24VDC for Dispenser operations.
		Out		
5	290626	Controller Board (supersedes 202032 &	1	Controls Dispenser functions.
		290322)		
	203244	E-Prom	1	Programs the Controller Board.
6	290685	B5 Load Cell (typical) (supersedes 290284)		Detects the fry weight in the Accumulator Doors.
	202908	Load Cell Mounting Plate	1	Mounts Load Cell to chassis.
7		Accumulator Doors Assembly	1	Receives fries from Hopper, dispenses to baskets.
	203249	Micro Switch	1	Senses when Accumulator Doors are closed.
	290641	\ \ \ \ \ \ \ \ \ \ \ \ \ \ \ \ \ \ \	1	Electric Motor drive for Accumulator Doors.
	203260	Return Spring	1	Closes the Accumulator Doors
8		Drum Motor Assembly	1	Dispenses fries to the Accumulator Doors
				assembly.
		Drum Motor (supersedes 213933)	1	Electric Motor to turn the Hopper Drum.
	202797	Drum Motor Mounting Bracket	1	Mounts the Motor assembly to the chassis.

ACCUMULATOR ASSEMBLY



ITEM	QTY	PART NUMBER	DESCRIPTION	
1	1	203245	Extrusion, Accumulator Housing	
2	5	202974	Bearing, Flange, 1/2 In. I.D. x 5/8 In. O.D.	
3	1	202068	Assembly, Linear Bearing	
4	3	202073	Screw, Socket Head Cap, 1/4-20 x 3/4:	
5	4	213142	Washer, Lock,1/4"	
6	4	203097	Screw, Socket Head Cap, M6 x 16mm	
7	1	203374	Assembly, Linkage, Accumulator	
	2	203219	Link, Accumulator Doors	
	1	203220	Rod, Connecting	
	1	203221	Wheel, Cam Follower	
	4	203258	Screw, Shoulder, Socket Head Cap 1/4"x3/4"	
	4	203259	Bearing, Plastic, 1/4"I.D. x 5/16" O.D. x 1/4"	
	1	203260	Spring, Ext., .650" x 3.271	
8	1	202073	Screw, Socket Head Cap, 1/4-20 UNC x 3/4 In., Zinc Plated	
9	1	203253	Accumulator Door, Right	
10	1	203254	Accumulator Door, Left	
11	2	203256	Shaft Collar, 1/2 In. I.D.	
12	2	203257	Gasket, O-Ring, 11/16 In. O.D. x 1/2 In. I.D. x 3/32 In. Thick	
13	1	203260	Spring	
14	2	213549	Screw, Flat head Cap, 1/4-20 UNC x 5/8 In., Zinc Plated	
15	4	213356	Retaining Ring, E-Clip, 1/2 In.	
16	2	203250	Stand-off, 3/8 O.D. x 0.140 I.D.x 5/16 long, Nylon	
17	1	203249	Switch, Microswitch with roller	
18	2	213500	Screw, Pan Head Machine, 4-40 UNC x 7/8 In., Phillips, Zinc Plated	
19	1	203222	Cam, Accumulator	
20	1	203248	Hub, Cam, Accumulator	
21	2	213144	Screw, Socket Head Cap, 6-32 UNC x 1/2 In., Zinc Plated	
22	1	290641	Motor, DC Drive, Accumulator Doors	
23	1	203251	Key, Woodruff, #405	
24	2	213356	Retaining Ring, E-Clip, 1/2 In.	
25	4	213140	Washer, Lock, #10	
26	4	213518	Screw, Socket Head Cap, 10-32 UNF x 1 1/2 In., Zinc Plated	
Not Shown	1	290354	Wiring Harness, Accumulator Motor	

Control Panel Mounting



Operator Assembly 290576

ITEM	PART NO.	Quantity	Description	Function
1	203276	1	Switch Panel, Membrane	Membrane Switches for Dispenser operation and control
2	290055	1	Front Panel On/Off Switch (Black) (Note: Original red On/Off Switch: must replace control panel assembly if switch fails)	Disconnects main A.C. power.
3	202874	5	Nut, Hex, 6 - 32 UNC, Zinc Plated, with External Lockwasher	Secures the Switch Panel (item 1) to the Mounting Plate (item 3)
4	291258	1	Plate, Operator Panel Backing with Adhesive	Adhesive mounted mounting plate for the Switch Panel (item 1)
5	290664	1	Operator Panel Clip (Center)	Holds the Operator Panel in place
6	290772	1	Operator Panel Clip (Lower)	Holds the Operator Panel in place
1, 2, 3, 4, 5, 6	290576	1	Control Panel Assembly	Complete Control Panel Assembly