

The Dishwashing Machine Specialists

Project	
Item No	
Quantity_	

STANDARD FEATURES

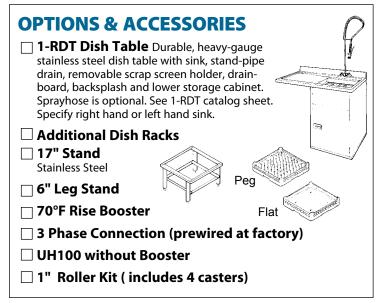
- NEW "Shear Energy" a reduction in energy requirements while maximizing performance!
- NEW "Multi-Power" includes "Multi-Volt" and "Multi-Phase". Allows for infield conversion to 208-240 volt and/or single to three phase with ease.
- Rinse Sentry extends the cycle time to ensure 180°F final rinse.
- Built-in electric booster for 180°F final rinse water (standard 40°F or optional 70°F rise)
- · Pumped drain
- Door safety switch
- · Low-water tank heat protection
- Detergent and rinse aid pumps
- · Quiet double-wall construction
- 15-3/4" door opening to accept larger wares, including trays
- Stainless steel top and side panels
- 141 second cycle
- Wash pump, 1 Hp motor
- Fill and dump
- Prime switch on control panel
- Automatic tank fill
- One year parts and labor warranty

UH-100B

Undercounter High Temperature
Dishwashing Machine with
Built-in Booster Heater

UH-100 Model without Booster Heater







SPECIFIER STATEMENT

Specified unit will be Champion model UH-100B undercounter high temperature dishwashing machine with built-in booster heater.

Features 141 second total cycle, Rinse Sentry, detergent and rinse aid pump, stainless steel top and side panels. Constructed of stainless steel.

1 year parts and labor warranty.

Champion Industries, Inc. 3765 Champion Blvd, Winston-Salem, NC 27105 Tel: 336/661-1556 Fax: 336/661-1979 www.championindustries.com



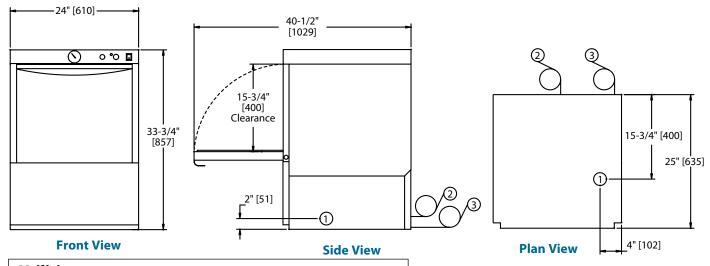
UH-100B

Undercounter High Temperature Dishwashing Machine with Built-in Booster Heater



Volume crated: 15 cu. ft. Shipping weight crated: 215 lbs.

Dimensions shown in inches and [milimeters]



Utilities

1 Electrical

208-240/60/1; 3 wire plus ground, (See Box). 208-240/60/3; 4 wire plus ground, (See Box). Field convertible to accept 3 phase power, see service manual for details

2 Hot Water

1/2" supply; 140°F/60°C Min. hot water connection for 40°F/22°C rise booster; 110°F/43°C Min. hot water connection for 70°F/39°C rise booster. Incoming supply pressure must maintain a Flow pressure 20-22 PSI (Pressure reducing valve, PRV, supplied by customer or may be purchased unmounted from Champion). Machine equipped with 3/4" [19] hose connector.

3 Pumped Drain

5/8" [15.9] I.D. flexible reinforced hose, 6 ft. [1829] long. Max. drain flow 15 US gpm. [12.5 imp gal] Max. drain height 3 ft. [914]

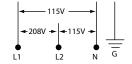
Warning Plumbing and electrical connections should be made by qualified personnel who will observe all the applicable plumbing, sanitary and safety codes and the National Electrical Code.

UH-100B with 40°F/22°C Rise Booster

Elec. Specs.	Rated Amps	Minimum Supply Ckt. Conductor Ampacity	Maximum Overcurrent Protective Device
208/60/1	32	40	40
240/60/1	36	40	40
208/60/3	22	30	30
240/60/3	24	30	30

UH-100B with 70°F/39°C Rise Booster

Elec. Specs.	Rated Amps	Minimum Supply Ckt. Conductor Ampacity	Maximum Overcurrent Protective Device
208/60/1	45	60	60
240/60/1	50	60	60
208/60/3	29	35	35
240/60/3	33	40	40



*Note: Electrical supply service must be a 3-wire plus ground for connection as shown.

UH-100 without booster 750 Watt tank heat				
Elec. Specs.	Rated Amps			
115/60/1	12			

SPECIFICATIONSCapacity

Water consumption			
Motor horsepower Wash	1		
Racks per hr. (NSF rated)	21		

US Gal. per hr. (Max. use) 38 US Gal. per rack 1.8

Temperatures °F/°C Wash

Wash 150/66 Rinse 180/82

Heating

Tank heat, electric (kW)2.0Booster, elec., 40°F rise, kW6Booster, elec., 70°F rise, kW9

Time cycle in seconds

 Wash
 90

 Rinse
 26

 Drain/fill
 25

 Total cycle
 141

Standard 20" x 20" rack complement

Dish 1 Open 1