## DROP-IN SERVING EQUIPMENT

# **HOT/COLD PAN**

Dual Temp. Hot or Cold Service (For Hot Mode) Water Must Be Used

Service	☐ WCM-HP-2
(e)	
Be Used	☐ WCM-HP-4
	☐ WCM-HP-5
	□ WCM-HP-6

WCM-HP-3 SHOWN



Item No.

Quantity



### **DESCRIPTION:**

Two units in one! This versatile drop-in serving unit is a fully self-contained refrigerated cold pan or, at the flip of a switch, an electrically heated bain marie. Your hot breakfast bar can be a refrigerated salad bar for lunch - with one piece of equipment.

The pan is fully insulated for maximum efficiency and energy savings, and is provided with a factory applied gasket so that is can be installed in the finest wood fixtures without marring the counter top. The pan is constructed of stainless steel and is provided with a 3/4" stainless steel drain.

#### **FEATURES**:

- Dual Temp. a hot serving unit becomes a refrigerated cold pan at the flip of a switch
- Fully insulated for energy savings
- Factory applied gasket makes installation a snap and seals units to the counter top, thus eliminating seepage
- Stainless steel adapter bars
- NSF certified and UL recognized



a subsidiary of Mercury Aircraft

1135 NW 159 Dr., Miami, Florida 33169 Tel: (305) 625-2451 or (800) 762-7565 • Fax: (305) 623-0475

# **HOT/COLD PAN**

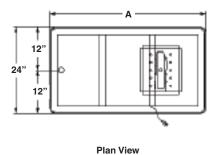
## **Dual Temp. Hot or Cold Service**

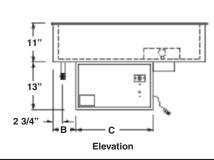
	MODEL "A"	"Λ"	PAN SIZE	ELECTRICAL CHARACTERISTICS		NEMA CONFIGURATION	SHIP WT. (Ibs.)
		FAIN SIZE	HOT OPERATION	COLD OPERATION			
	WCM-HP-2	29-3/4	19-7/8" X 25-1/2" X 9-1/2"	16.7 amps 2KW - 120V	2.4 amps 120V - 1/5 HP	L5-30P	170
	WCM-HP-3	43-1/2	19-7/8" X 39-1/4" X 9-1/2"	16.7 amps 2KW - 120V	2.4 amps 120V - 1/5 HP	L5-30P	185
	WCM-HP-4	57-1/4	19-7/8" X 53" X 9-1/2"	14.4 amps 3KW - 208V 12.8 amps 3KW - 240V	7.5 amps 120V - 1/4 HP 7.5 amps 120V - 1/4 HP	L14-20P L14-20P	235
	WCM-HP-5	71	19-7/8" X 66-3/4" X 9-1/2"	19.3 amps 4KW - 208V 16.7 amps 4KW - 240V	9.8 amps 120V - 1/3 HP 9.8 amps 120V - 1/3 HP	L14-30P L14-30P	265
	WCM-HP-6	84-3/4	19-7/8" X 80-1/2" X 9-1/2"	19.3 amps 4KW - 208V 16.7 amps 4KW - 240V	9.8 amps 120V - 1/3 HP 9.8 amps 120V - 1/3 HP	L14-30P L14-30P	310

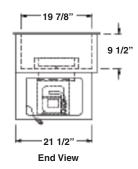
	COUNTER
	T-OUT REQUIRED
2	28 3/4 X 23 1/4
3	42 1/2 X 23 1/4
4	56 1/4 X 23 1/4
5	70 X 23 1/4
6	83 3/4 X 23 1/4

\* Units are wired to prevent simultaneous operation in the hot and cold mode. NOTE: 240 volt units are also available in 208 volts. Numeral following the model letters denotes the 12" x 20" pan capacity.

	В	С
WCM-HP-2	4 3/8"	14"
WCM-HP-3	6 1/2"	21 1/2"
WCM-HP-4	6 1/2"	21 1/2"
WCM-HP-5		21 1/2"
WCM-HP-6	6 1/2"	21 1/2"







### **SPECIFICATIONS:**

**TOP:** Constructed of 18 gauge, type 304 stainless steel, die stamped with a raised perimeter bead. There shall be a solid vinyl gasket under the beaded edge to form a seal to the counter top, thus preventing seepage or marring of the counter top. Embossed mounting lugs are provided along the inner surface of the top to hold the removable adapter bars in place. A full set of adapter bars is provided.

**LINER:** The inner liner shall be 18 gauge, type 304 stainless steel, one piece construction, all welded, ground and polished to a uniform finish. All corners are coved with a minimum 1/4" radius. The liner has copper tubing firmly soldered to the exterior sides. A 3/4" dia. drain with strainer, 4" PVC nipple, and valve is provided.

**INSULATION:** The pan is fully insulated with high density polystyrene, 1-3/8" thick on all sides, 1-1/2" thick on the bottom and enclosed with a 22 gauge galvanized steel outer liner. The entire unit is removable without the use of tools.

HEATING ELEMENT: The bottom of the pan is provided with an immersion type heating element, covered with a perforated stainless steel sheath and a thermostat control. For safety, the element will oper-

ate only when fully submerged in water

**REFRIGERATION SYSTEM:** The compressor housing shall be fabricated from formed angles and bolted to the base of the unit. A fully self-contained condensing unit is provided with a hermetically sealed compressor and a thermostat control. The system is fully charged with CFC free refrigerant and ready to operate.

**NOTE:** Proper ventilation must be provided in counter. **ELECTRICAL:** The unit is pre-wired with a hot/cold selector switch that prevents dual operation and the required thermostat controls and pilot light. The unit is provided with a 6' long, 3-wire cord and a twist lock plug.

Specifications subject to change without notice.

#### **ACCESSORIES:**

Stainless steel adapter plate
5-year compressor warranty
Remote compressor
Automatic water fill
Remote switch

