

# RESTAURANT SERIES BAKERY DEPTH CONVECTION OVENS



### **Standard Features**

The Restaurant Series Bakery Depth Convection Ovens feature stainless steel exterior, porcelain interior, interior lights, two-speed, high-low fan, 4-second cycle hot surface ignition system and cool to the touch knobs.

Options include Cook-n-Hold Feature; stainless steel solid doors available; stainless steel bottom shelf & rack supports; extra oven rack

## **Design Features**

- Design Engineered Snorkel Style System with Anti-Static thermal Features.
- 90,000 BTU for high performance cooking and production.
- Porcelainized interior for easy maintenance.
- Twelve rack positions with five racks.
- Durable ½ H.P. 2 speed motor.
- Dual Pane thermal glass for easy viewing.
- 50/50 doors, one hand opens both doors.
- Stainless steel front, sides and top.
- Stainless steel door gasket, for long lasting services.
- Two interior lights, with momentary switch.
- Stainless steel adjustable legs.
- 60 minute time with audible buzzer.
- Available with cook-n-hold programmable controls

## **Options & Accessories**

- · Cook-n-Hold feature
- One glass door each
- Stainless steel bottom shelf & rack supports
- Stainless steel shelf only
- Extra oven racks
- Casters

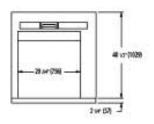
#### **Certifications**

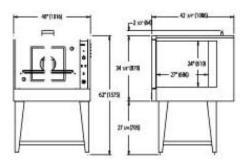


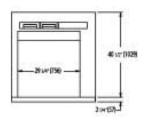


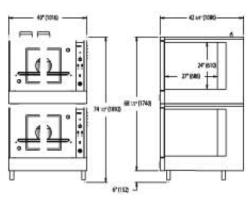


# RESTAURANT SERIES BAKERY DEPTH CONVECTION OVENS









## PRODUCT SPECIFICATIONS

### Construction:

Heavy gauge steel construction. Stainless steel top, sides panels and front.

**Clearance:** For use only on non-combustible surfaces. Legs or stands are required for non-combustible floors; or 2 overhang is required when curb mounted. Provide 0" clearance from non-combustible surfaces and 4" from back, 10" from sides from combustible surfaces.

#### Gas Information:

Manifold pressure is 5.0"W.C. or natural gas o 10.0" for propane gas. Manifold size is ¾" NPT. ¾" pressure regulator supplied with equipment to be installed at time of connection.

Must specify type of gas and elevation if over 2000 ft. when ordering.

# **Electrical Requirements:**

- 120 Vac, 1ph 60hz 6.5 amps max (per oven)
- Two speed motor ½ h.p. 1725/1140 RPM.

#### **Dimensions:**

BPCV-1: 40W X 62H X 46D BPCV-2: 40W X 74 1/2H X 46D

#### BTU:

BPCV-1: 90,000 BPCV-2: 180,000

#### **Shipping:**

BPCV-1: 500 lbs BPCV-2: 1000 lbs

Freight Class: 85

FOB: Standex Dock