

# DANTE HIGH PERFORMANCE COUNTERTOP RADIANT CHAR BROILERS



Model XXE-4 with optional stainless steel splash guard

# **SPECIFICATIONS**

High performance Countertop gas radiant char broiler with low profile design is only 15 7/8" (403mm) to broiling surface making the XXE broiler ideal for use on refrigerated cabinets while a 24" deep broiling surface provides the largest broiling area and production capacity in its class.

Exterior is all stainless steel with unique air blanket for ventilation and cooler outer temperatures. Front grease trough, slide out stainless steel water pan/grease drawer and 4" (102mm) chrome plated adjustable legs are standard. Interior combustion chamber is fabricated of 11 gauge HRS and hand welded to form a single unitized body.

The XXE models feature 24" long, extra high performance 20,000 BTU/HR, independently controlled center feed clog-proof, high efficiency burners located every 4 7/8" (124mm) for maximum heat. Flame failure safety pilots are standard.

14 Gauge, 300-series stainless steel radiant heat deflectors are placed directly above each burner for even heat transfer to the broiling surface, while cast iron radiants are optional. Additional stainless steel heat deflectors are located between each burner for higher temperatures and uniform heat.

Standard top grates are cast iron with channels to direct grease to front trough. Grates are 24" (610mm) long with 3/4" (19mm) rib spacing, while several grate types are optional and may be mixed and matched.

Each grate may be manually adjusted in any of three separate tilting positions.

Job _	Item # _	
	GAS CHAR BROILERS	Ò
	☐ Model XXE-4 ☐ Model XXE-6 ☐ Model XXE-8 ☐ Model XXE-10	

## STANDARD FEATURES

☐ Model XXE-12

<b>_2</b> 0	0,000 BTU/HR clog-proof, center-feed burners with individually operator controlled valves located every 4 7/8"
	Up to 240,000 BTU/HR total per broiler
	Natural or propane gas ( <b>C€</b> not available in LP)
	Flame failure safety pilots
	Adjustable cast iron top grates - floating rod grates or meat grates available no charge
	All stainless steel exterior finish
	Stainless steel slide out grease drawer/water pan and 4" legs
	Stainless steel radiant heat deflectors above each burner
	Additional stainless steel heat deflectors located between each burner
	3/4" (19mm) NPT rear gas connections and pressure regulators
	Heavy plate steel unitized body construction
	Limited one year parts & labor warranty

# **OPTIONS & ACCESSORIES**

□St	rainless steel front-mounted work deck with or without sauce pan cut-outs
	Condiment Rail
	Richlite front mounted work deck with or without sauce pan cut-outs
	Cast iron radiants
	Stainless steel equipment stand with or without casters
	Meat grates, fish grates, floating rod grates and/or fajita grates
	Gas connector hoses
	Stainless steel splash guards
	Removable griddle plates
	Overhead back shelves
	Grate lifters

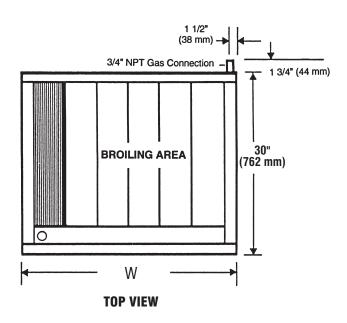
# **CERTIFICATIONS**

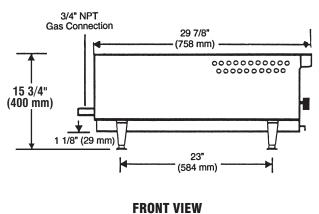




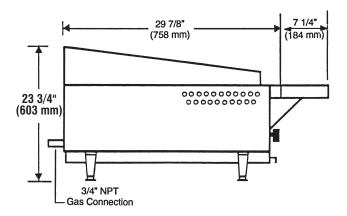








11 3/4"



(299 mm) 4" (102 mm)

**FRONT VIEW** 

SIDE VIEW
with S/S SPLASH GUARD
and WORK DECK OPTIONS

## ALL DIMENSIONS NOMINAL

SHIPPING INFORMATION										
	Shipping	y Weight		Carton Dimensions						
Model	Lbs.	Kilos	Wi Inches	dth mm	De Inches	pth mm	Hei Inches	ght mm		
XXE-4	378	171	32	813	36	914	28	711		
XXE-6	496	225	34	867	52	1321	28	711		
XXE-8	608	276	34	867	52	1321	28	711		
XXE-10	800	363	34	867	64	1626	28	711		
XXE-12	900	409	74	1863	36	914	34	867		

GAS SUPP	LY		
Model	BTUH	KW	CONNECTION
XXE-4	80,000	23.44	3/4"
XXE-6	120,000	35.16	3/4"
XXE-8	160,000	46.88	3/4"
XXE-10	200,000	58.60	3/4"
XXE-12	240,000	70.32	3/4"

SPECIFICATIONS										
	Broilin	# Top	# of	Overall Dimensions*						
Model	in.	mm	Grates	Burners	Wi Inches	dth   mm	De Inches	pth mm	Hei Inches	jht mm
XXE-4	21 x 24	533 x 610	4	4	26 1/4	667	30	762	15 3/4	400
XXE-6	31 <sup>1</sup> /2 x 24	800 x 610	6	6	36 3/4	933	30	762	15 3/4	400
XXE-8	42 x 24	1067 x 610	8	8	47 3/4	1213	30	762	15 3/4	400
XXE-10	52 <sup>1</sup> /2 x 24	1334 x 610	10	10	58 1/4	1480	30	762	15 3/4	400
XXE-12	63 x 24	1500 x 610	12	12	68	1727	30	762	15 3/4	400

\*Height includes 4" (102 mm) optional legs

