48

Infusion Series® Iced Tea and Coffee Brewers 🔅





Space-saving combination brewer yields a variety of beverages with simple operation and precise extraction control

- Brew three beverages (iced tea, hot tea, hot coffee) from one model.
- Back-to-back brewing capability and allows 11.4 to 18.9 litre tea batches.
- Brews 17-28 litres of hot coffee per hour.
- Brews into most BUNN iced tea dispensers, 1.9 to 3.8 litre airpots, and 1.9 litre thermal carafes.
- BrewWISE® intelligence.
- Alphanumeric display communicates advertising messages and machine status in English, Spanish and Katakana.
- Brew counter keeps track of batches brewed.
- Can brew full or half batches.
- Additional iced coffee recipe included.
- Equipped with tank drain.
- Black plastic coffee funnel and separate tea funnel.
- Integrated flip tray converts to three positions: thermal carafe, airpot and tea dispenser.

RELATED PRODUCTS

Tea Filter Pack

Product No.: 20100.0000



Stainless Steel Smart Funnel® Product No.: 32643.0000



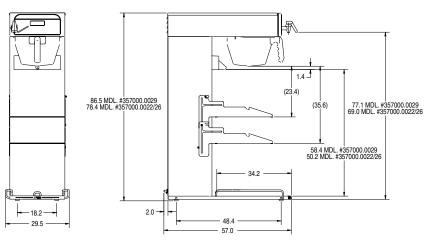
Inlet Hose Assembly

Product No.: 32865.0001

Tea Dispensers sold separately. See pages 50 for details.



Airpots and Thermal Carafes sold separately. See page 21 for details.



ITCB	Tea Dispensers
25.75" trunk	TD4,TDS-3,TDO-3.5,TDO-4
29" trunk	TD4,TD4T,TD0-3.5,TD0-4, TD0-5,TD0-N-3.5,TD0-N-4

Product #	Description	Weight	Volts	Amps	Watts	Hertz	Phase	Cord	Agency
35700.0022	ITCBA, 25.75" (65.4 cm), with tray		230	14	3200	50/60			C€
35700.0026	ITCB, 25.75" (65.4 cm) with tray	22.7 kg	200	17.5	3500	50	I	No	
35700.0029	ITCBA, 29" (73.7 cm), with tray		230	14	3200	50/60			C€
Plumbing: 138-621 kPa. Machine supplied with 1/4" male fitting. All plumbed models that are CE listed feature backflow prevention.									

LED TEA AND COF

Iced Tea Brewers 🔅



TB3

BUNN

Fresh iced tea brewing solution with simple operation for a wide variety of dispensers

TB3 AND TB3Q

- Brews 61.7 to 101.1 litres per hour from tea leaves.
- Brews directly into any style server.
- Meet your volume needs; brew 11.6 litres of iced tea at a time.
- Quickbrew (Q) models available for shorter brewing cycles.

LOW PROFILE TEA BREWER

- Brews directly into TDO-3.5 dispenser with brewthrough lid.
- Sleek, compact, low-profile styling to accommodate a variety of spaces.
- Quickbrew (Q) for shorter brewing cycle.

RELATED PRODUCTS

Tea Filter Pack

Product No.: 20100.0000

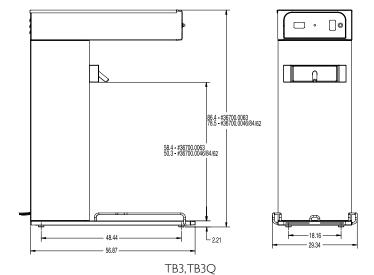


Inlet Hose Assembly Product No.: 32865.0001

Tea Dispensers sold separately. See pages 50 for details.



TB3Q LP



	73.03	
f	73.03 26.67	
2.01	48.99 55.555 TB3Q LP	18.69

Product #	Description	Weight	Volts	Amps	Watts	Hertz	Phase	Cord	Agency
36700.0046	TB3B, 25.75'' (65.4 cm), ready light, 1/2 batch, 2 fnls	19.5 kg	100	17.2	1718			No Yes	
36700.0062	TB3QA, 25.75" (65.4 cm) trunk	18.6 kg							KSA (E
36700.0063	TB3A, 29" (73.7 cm) trunk	11.2 kg	220		1800	50/60	I		₩ (€
36700.0084	TB3A, 25.75" (65.4 cm) trunk	11.2 kg	230	8					
36700.0105	TB3QA-LP, low profile	19.5 kg							CE

Plumbing: 138-621 kPa. Machine supplied with 1/4" male fitting. All plumbed models that are CE listed feature backflow prevention.

Iced Tea Dispensers



SQUARE ICED TEA DISPENSER

- Dispensers have 15.14 litre capacity.
- Sight gauges shows tea volume.
- Available with solid or brew-through lids.

CYLINDER STYLE DISPENSER

- Dispensers available in 13.2, and 15.1 litres.
- Sump dispense valve assures complete dispensing of tea.
- TDO-5,TDO-4, and TDO-3.5 models have plastic lid and oval shape.
- Handles labeled "sweetened" and "unsweetened".
- Handles are mounted offset for closer side-by-side positioning.

NARROW ICED TEA DISPENSER

- Dispensers have 15.14 litre capacity.
- Two dispensers, placed side-by-side, allow added flexibility and twice the capacity within the same footprint as one TDO-4.
- Front back handles for reduced counterspace usage.

TB3/TB3Q	Tea Dispensers
25.75" trunk	TD4,TDS-3,TDO-4
29" trunk	TD4,TD4T,TDS-3,TDS-3.5,TDO-4, TDO-5,TDO-N-3.5,TDO-N-4

ITCB	Tea Dispensers
25.75" trunk	TD4,TDS-3,TDO-3.5,TDO-4
29" trunk	TD4,TD4T,TDS-3,TDO-3,5,TDO-4, TDO-5,TDO-N-3.5,TDO-N-4

Product #	Description	Weight	Dimensions	Cord	Agency
03250.0003	TD4, sight gauge, solid lid	5.4 kg	43.4cm H × 23.1cm W × 39.9cm D		
03250.0006	TD4, brew-through lid	5.0 kg	43.4011 FLX 23.1011 VV X 37.7011 D		
03250.0004	TD4T, sight gauge, solid lid, tall	5.9 kg			
03250.0005	TD4T, brew-through lid, tall	5.9 kg	55.9cm H × 23.1cm W × 39.9cm D		
03250.0018	TD4T, brew-through lid, tall, no decal	5.9 kg			
34100.0000	TDO-4, solid lid	5.4 kg	48.3cm H × 27.2cm W × 34.8cm D		
34100.0001	TDO-5, solid lid	6.4 kg	55.9cm H × 27.2cm W × 34.8cm D		
34100.0002	TDO-4, brew-through lid	5.4 kg	48.3cm H × 27.2cm W × 34.8cm D		(NSF.)
34100.0003	TDO-5, brew-through lid	6.4 kg	55.9cm H × 27.2cm W × 34.8cm D		
37100.0000	TDO-3.5, low profile, brew-through lid	4.5 kg	25.4cm H × 24.9cm W × 40.9cm D		
33000.0000	TDS-3	9.4 kg	48.3cm H × 24.9cm W × 32.5cm D		
33000.0008	TDS-3.5	I0 kg	51.8cm H × 24.9cm W × 32.5cm D		
39600.0001	TDO-N-3.5	5.6 kg	54.9cm H × 15.7cm W × 34.3cm D		
39600.0002	TDO-N-4	5.6 kg	53.3cm H × 15.2cm W × 60cm D		
37675.0001	LP Server Stand	3.9 kg	23.5cm H × 29.2cm W × 35.6cm D		

CED TEA AND CO

Tea Concentrate Dispensers



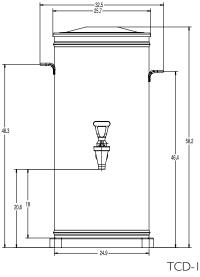
- Venturi valve creates siphon that pulls product through to mixing valve.
- Rear shut-off valve for cleaning dispenser.
- Accepts 3.8 litre jugs in top of container or bag-inbox.
- Side off-set handles for side-by-side placement to conserve space.
- Built-in pressure regulator provides consistent product to water ratio.
- Mixes a range of 5:1 to 15:1 concentrate to water ratio.
- Solid plastic lid.
- For use with tea concentrates only.

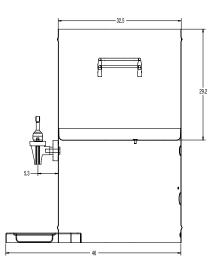
RELATED PRODUCTS

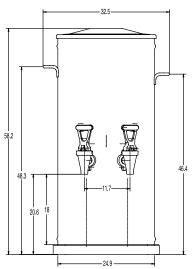
Drip Tray

Product No.: 38029.1000

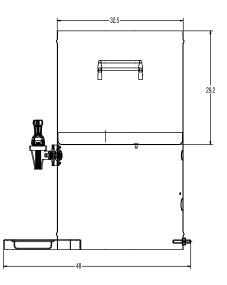








TCD-2





TCD-2

Product #	Description	Weight	Agency
37750.0000	TCD-I	7.8 kg	NSF
37750.0002	TCD-2	8.9 kg	(NSE)