BUNN[®] INTERNATIONAL

ГЕМ#		

PROJECT

Titan™ Dual Brewer

DATE



Features

Titan Dual Brewer

High-volume brewing solution that features simple operation, precise extraction control and portable servers

- Brews up to 31.8 gallons (120 litres) of perfect coffee per hour.
- Coffee extraction controlled with pre-infusion and pulse brew, digital temperature control, and large sprayhead; coffee strength controlled with variable by-pass.
- BrewMETER® allows automatic programming of pulse routine.
- SplashGard® funnel and funnel locks help improve safety.
- Funnel has 28 ounce (.8 kg) ground coffee capacity and paper filter retainers to eliminate fold-over.
- Titan TF servers are insulated to keep coffee hot for hours.
- · Hot water faucet.
- 3-phase or single-phase operation.
- Energy-saver mode reduces tank temperature during idle periods.

Model Titan Dual Brewer with 3 gallon (12 litres) TF Servers

(servers sold separately) Dimensions: 40.02" H x 35.63" W x 21.74" D (101.7cm H x 90.5cm W x 55.2cm D)

For current specification sheets and other information, go to www.bunn.com.

Related Products

Easy Clear® EQHP-54 Product No.: 39000.0006

Easy Clear® EQHP-54L Product No.: 39000.0003

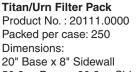


Titan TF Server Product No.: 39400.0001

3 gallon (12 litres)

Titan Funnel Product No.: 40114.0000







Dimensions & Specifications

Model	Product #	Volts	Amps	Total Watts	Brewing Capacity	Shipping Weight	Funnel Locks	Cord Attached	Agency
Titan Dual	39200.0002	230/400	16	11125	31.8 gal/hr	148 lbs.	Yes	No	CE
		(3-phase)			(120 l/hr)	(67.1 kg)			
		230*	33.5	8000	21.3 gal/hr				
		(1-phase)			(80 l/hr)				
Titan Dual	39200.0003**	200	24.3	8400	24 gal/hr	148 lbs.	Yes	No	
		(3-phase)			(91 l/hr)	(67.1 kg)			

Brewing capacity: based upon incoming water temp of 15°C (78°C rise).

*Brewer can easily be rewired in the field for single-phase operation.

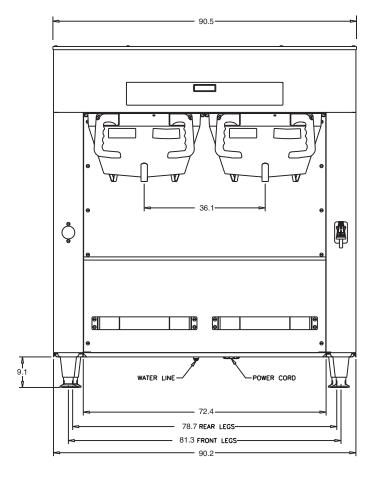
Electrical: Brewer is 4-wires plus ground service rated 230/400V, 3-phase, 50/60Hz.

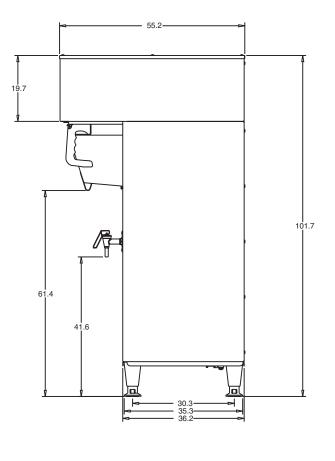
*Brewer is 3-wires plus ground service rated 230V, 1-phase, 50/60Hz.

- **Brewer is 3-wires plus ground service rated 200V, 3-phase, 50/60Hz.

Plumbing: 20-90 psi (138-621 kPa). Machine supplied with \%" male flare fitting, and back-flow prevention.

4 gal/min (15.2 l/min) requirement. Tank capacity: 14 gallons (53 L)





Bunn-O-Matic® Corporation - 1400 Stevenson Drive Springfield, Illinois 62703 • USA • +1-217-529-6601 • Fax +1-217-529-2827 • www.bunn.com