## BUNN®

## Liquid Coffee Ambient Dispenser For Iced Coffee

Features

containers.

needed.

Liquid Coffee Ambient Dispenser

• Attractive appearance and narrow 12" (30.5 cm) width.

• Accommodates all ½ gallon (1.9 litre) and most 1 gallon (3.8 litre) bag-in-box (BIB)

Connects to ambient water supply for a final coffee beverage served over ice.Refill or rinse LED lights alert the operator when more concentrate or cleaning is

ITEM#

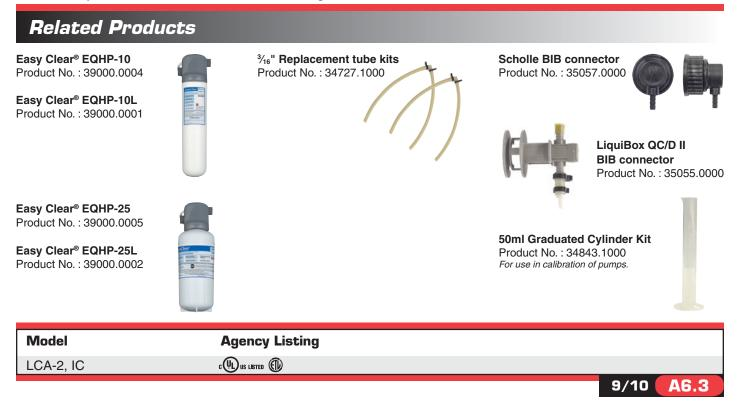
PROJECT

DATE



**Model LCA-2, IC** Dimensions: 30" H x 12.2" W x 24.9" D (76.2 cm H x 31 cm W x 63.3 cm D)

For current specification sheets and other information, go to www.bunn.com.

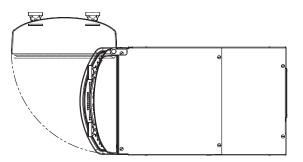


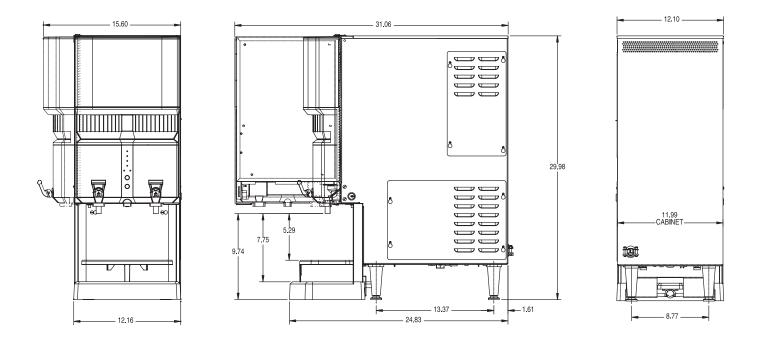
Dimensions & Specifications									
Model	Product Number	Dispense Rate/Sec. 1.8 oz. (53.2 ml) Product Ratios	Connector Type	Volts	Amps	Watts	Cubic Measure	Shipping Weight	Cord Attached
LCA-2, IC	37700.0000	25:1-45:1	Scholle 1910LX	120	2	240	9.8 ft <sup>3</sup>	83 lbs.	Yes***
		45 Anna 4001/					(.28m <sup>3</sup> )	(37.6 kg)	

\*\*\*Power cord (NEMA 5-15P) 15 Amp-120V machine only.

Electrical: 120V model requires 2-wires plus ground service rated 120V, single phase, 60 hz.

Plumbing: 20-90 psi (138-621 kPa) from a <sup>3</sup>/<sub>8</sub>" or larger supply line. Unit requires a 2.2 gpm line flow capacity. A shut-off valve should be installed in the line before the unit. Install a regulator in line when pressure is greater than 90 psi to reduce pressure to 50 psi. Supplied with <sup>3</sup>/<sub>8</sub>" male flare fitting.





Bunn-O-Matic® Corporation - 1400 Stevenson Drive Springfield, Illinois 62703 • 800-637-8606 • 217-529-6601 • Fax 217-529-6644 • www.bunn.com

BUNN® practices continuous product research and improvement. We reserve the right to change specifications and product design without notice. Such revisions do not entitle the buyer to corresponding changes, improvements, additions or replacements for previously purchased equipment. All dimensions shown in inches.