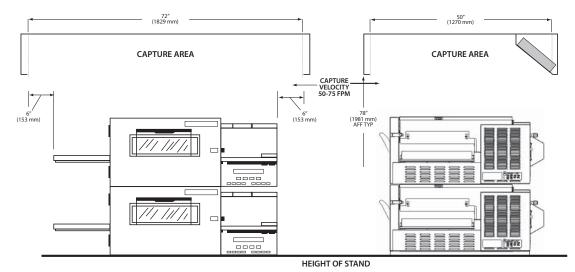


Capacity Estimates | Pies Per Hour:

	BAKE TIME								
Pie Size	3 min.	3½ min.	4 min.	4½ min.	5 min.	5½ min.	6 min.	6½ min.	7 min.
12" (30 cm)	53	46	40	35	32	29	26	25	23
14″ (36 cm)	41	35	31	27	25	23	21	19	18
16″ (41 cm)	35	30	26	24	21	19	18	16	15

Ventilation Requirements:

Ventilation is required on all gas ovens. Ventilation is not required on electric models except when triple stacked. Local codes prevail. These are the "authority having jurisdiction" as stated by the National Fire Protection Association, Inc. in NFPA 96-1994. Estimates of CFM requirements can vary from 400 to as high as 2800 CFM exhaust. In all cases, the ambient temperature around the oven must not exceed 95°F (35°C) when the oven is operating. In the case where a gas single or double stack oven is installed, the following information can be used as a guideline for ventilation.



- 1. Double Stack: Range of 800-1200 cfm for double gas 1100 series oven. Single Stack: Range of 450-800 cfm for single gas 1100 series oven.
- 2. The capture velocity across the apron of canopy is to be 50-75 FPM at sides and front.
- 3. Double Stack: Width should be 72" (1828 mm) inside dimensions. Depth should be 50" (1270 mm) inside front to filters.

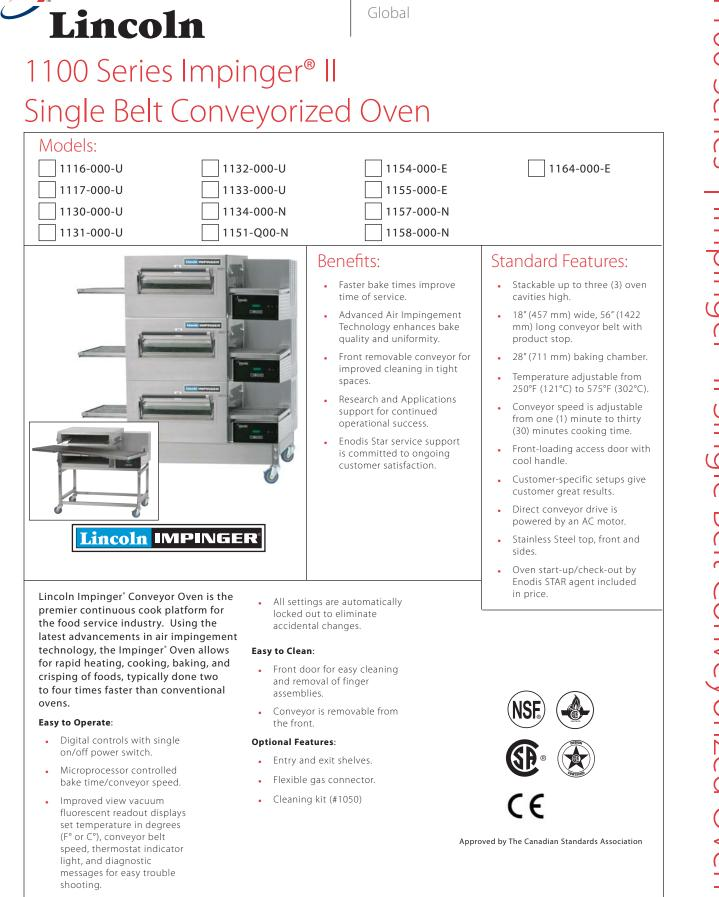
Single Stack: Width should be 48" (1219 mm) - inside dimension. Depth should be 50" (1270 mm) - inside front to filters.

- 4. The ovens are to be centered in the canopy space left-to-right and front-to-back if possible.
- 5. Room air diffusers must not be directed onto the oven and should be positioned a minimum of 3 feet from the perimeter of the hood to keep them from affecting the oven.
- 6. Bottom of canopy should be 78" (1981 mm) above finished floor (AFF).
- 7. Recommend 70% make-up air provided outside of the canopy through perf metal diffusers directed straight down... not at the oven; located at front, sides or both.
- 8. Use of a Type I or Type II application and overall final installation is determined per local codes.

NOTE: Specifications subject to change without notification.

Tel 1.260.459.8200 Fax 1.260.436.0735 E mail info@lincolnfp.com web www.lincolnfp.com ©2007 Lincoln Foodservice Products, Inc. Printed in the U.S.A. 1167-2.5K-06/07-SP

Enodis



1111 North Hadley Road P.O. Box 1229 Fort Wayne, Indiana 46801-1229 Tel 1.260.459.8200 Fax 1.260.436.0735 E mail info@lincolnfp.com web www.lincolnfp.com www.lincolnfp.com







Global

Gas Supply Pre	Recommended Minimum	
Gas Type	Supply (Inlet) Pressure (mbar)	Gas Pipe Size
Natural	7-12" WC (1.7 kPA / 17.4 mbar - 2.9 kPa / 29.9 mbar)	1½" (38 mm)
LP	11-12" WC (2.7 kPa / 27.36 mbar - 2.9kPa / 29.9 mbar)	1½" (38 mm)

*Gas supply pressures are dependent on local gas type and on all applicable local codes. Agency approved flexible connection to each oven must be minimum ¾" (19 mm) NPT and length must not exceed six (6) feet (1829 mm).

Electrical Service:

Each oven deck requires voltage, phase and hertz as indicated by model number. Neutral must be grounded at electrical service and receptacle properly polarized. Gas 120V units have a cord with NEMA 5-15 plug. All other models have terminal block connections. It is recommended that a separate circuit breaker be provided for each oven deck.

Recommended Minimum Clearances:

Rear of oven to Combustible Surface: 6" (152mm). Additional clearance on right hand side from other cooking equipment: 24" (610mm). The conveyor is removable from the front.

Warranty:

All new Impinger[®] ovens installed in the United States and Canada come with a one (1) year parts and labor warranty starting from the date of start-up/check-out. All ovens installed in locations other than in the US and Canada are warranted for one (1) year parts and ninety (90) days labor starting from the date of start-up/check-out. Start-up must occur within 24 months of date of manufacture.

General Information:

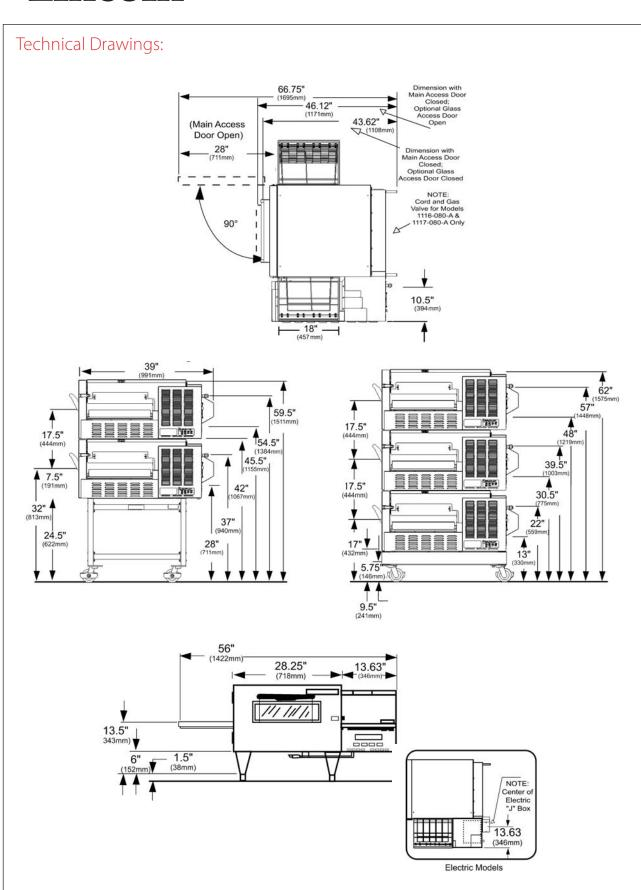
	Length	n De	epth	Height Single	Height Double Stacl		Height Triple Stacked	
All 1100 Models	56″		39″	42″	59½"		62″	
	(1422 m	m) (99 ⁻	1 mm) (*	1067 mm)	(1511 mm)) (15	(1575 mm)	
Model Number	Agency	Utility	Input Rat	e Volta	ge Hertz	Phase	Supply	
1116-000-U	NSF/CSA	Natural		120) 60	1	3	
1154-000-Е	NSF/CE	Natural		230) 50	1	3	
1157-000-N		Natural	40,000 BTU/	′Hr. 220) 60	1	3	
1117-000-U	NSF/CSA	LP	11.7 kW/42.2	2 MJ 120) 60	1	3	
1155-000-E	NSF/CE	LP		230) 50	1	3	
1158-000-N		LP		220) 60	1	3	
1130-000-U N	NSF/UL/CSA	Electric	10 kW	120/2	.08 60	1	4	
1131-000-U	NSF/UL/CSA	Electric		120/2	40 60	1	4	
1132-000-U	NSF/UL/CSA	Electric		120/2	.08 60	3	5	
1133-000-U N	NSF/UL/CSA	Electric		120/2	40 60	3	5	
1134-000-N		Electric		380Y/	208 50	3	5	
1151-Q00-N		Electric		200) 60	3	5	
1164-000-E	CE/NSF	Electric		400/2	30 50	3	5	

NOTE: Panel setups are added as kit numbers to the end of the model number to complete the oven order (ex. 1116-000-U-K1837 is a 1116-000-U with Standard setup, Left to Right)



NOTE: Specifications subject to change without notification.

Global



100 Series | Impinger[®] II Single Belt Conveyorized Over