Model Specified: CSI Section 11400

G-Series Reach-In Freezers/ Self-Contained



Equipped with an easy to use microprocessor control!







SERIES
Stainless Steel
Front & Door(s)

G

One, Two & Three Section Models, 32" Deep

Aside from their anodized aluminum side and interior finishes, Traulsen's G-Series "Dealer's Choice" models meet or exceed the standard specifications and performance of most other brands top tier product offerings. Reliable, energy efficient, and durable, with large individual storage capacities, the high quality G-Series line-up includes a wide range of one, two and three section reach-in refrigerator and freezer models, built in our most popular footprints. They are available with either full or half height doors, and the added convenience of a variety of different door hingings to choose from. In addition, each also includes a number of user-friendly features, making them one of the best overall equipment values in Foodservice today, and the right fit for nearly any commercial application.

AVAILABLE MODELS									
Single Section			Two Section		Three Section		on		
(Formerly Model GLT132WUT)			(Formerly Model GLT232NUT)		(Formerly Model GLT332NUT)				
Model #	Door	Hinging	Model #	Door	Hinging	Model #	Door	Hinging	
G12000*	Half	Right	G22000*	Half	Left-Right	G31300	Half	Left-Right-Right	
G12001*	Half	Left	G22001*	Half	Right-Left	G31301	Half	Left-Left-Right	
G12010*	Full	Right	G22002*	Half	Right-Right	G31302	Half	Right-Right-Right	
G12011*	Full	Left	G22003★	Half	Left-Left	G31303	Half	Left-Left-Left	
			G22010*	Full	Left-Right	G31310	Full	Left-Right-Right	
			G22011*	Full	Right-Left	G31311	Full	Left-Left-Right	
			G22012*	Full	Right-Right	G31312	Full	Right-Right-Right	

Standard Product Features

- High Quality Stainless Steel Exterior Front and Door(s)
- Corrosion Resistant Anodized Aluminum One-Piece Sides
- Durable Anodized Aluminum Interior
- Microprocessor Control With LED Temperature Readout
- Top-Mounted, Balanced, Self-Contained Refrigeration System
- Minus 10 Degree F Capable
- Large High Humidity Evaporator Coil Outside The Food Zone
- Load-Sure Guard Protects Against Improper Loading
- Full or Half Length Stainless Steel Doors With Locks
- Self-Closing Doors With Stay Open Feature At 120 Degrees
- · Guaranteed For Life Cam-Lift Hinges
- Guaranteed For Life Horizontal Work Flow Door Handle(s)
- Automatically Activated Incandescent Lights
- Damage Resistant Stainless Steel Breaker Caps
- Three (3) Adjustable Epoxy Coated Shelves Per Section, Supported On Shelf Pins (installed at the factory)
- Energy Saving Automatic Non-Electric Condensate Evaporator
- Magnetic Snap-In Door Gaskets
- · Gasket Protecting Anodized Aluminum Door Liner
- Anti-Condensate Door Perimeter Heaters
- Thermostatic Expansion Valve Metering Device Provides Quick Refrigeration Recovery Times
- Stainless Steel One-Piece Louver Assembly
- 9' Cord & Plug Attached
- Set of Four (4) 6" High Casters With Locks
- One Year Parts And Labor Warranty
- Five Year Compressor Warranty





Listed by Underwriters Laboratories Inc., to U.S. and Canadian safety standards and Listed by NSF International.

Optional Accessory Kits

Left-Left

G31313

Left-Left

Additional Epoxy Coated Shelves*

G22013★ Full

- No. 1 Type Tray Slides* To Accommodate either: (1) 18" x 26" or (2) 14" x 18" Sheet Pans, Adjustable To 2" O.C.
- No. 4 Type Tray Slides* To Accommodate (1) 18" x 26" Sheet Pans (equips one full section)
- Universal Type Tray Slides* To Accommodate Either (1) 18" x 26" or (2) 14" x 18" Sheet Pans, or (2) 12" x 20" Steam Table Pans, Adjustable To 4" O.C.
- Chrome Plated Shelves* (for use in lieu of standard shelving)
- 6" High Adjustable Legs (for use in lieu of standard casters)
- Two Year Service/Labor Warranty Available

*Please refer to spec sheet TR35872 for optional accessory kit details

NOTE: All optional accessory kits are shipped separately for later installation by others at the jobsite.



* Noted models are ENERGY STAR® listed. Please refer to www.energystar.gov to view the most up-to-date product listing and performance data.



Project Quantity Item# Model Specified: CSI Section 11400

Specifications

Construction, Hardware and Insulation

Cabinet exterior front, louver assembly and doors are constructed of 20 gauge stainless steel. Cabinet sides (including returns), interior and door liners are constructed of anodized aluminum. The exterior cabinet top, back and bottom are constructed of heavy gauge aluminized steel. A set of four (4) 6" high casters are

Doors are equipped with a gasket protecting metal door pan, removable plug cylinder locks and guaranteed for life cam-lift, gravity action, self-closing metal, glide hinges with stay open feature at 120 degrees. Hinges include a concealed switch to automatically activate the interior incandescent lighting. Guaranteed for life, work flow door handles are mounted horizontally over recess in door which limits protrusion from door face into aisleways

Easily removable for cleaning, vinyl magnetic door gasket assures tight door seal. Anti condensate heaters are located behind each door opening.

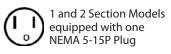
Both the cabinet and door(s) are insulated with an average of 2" thick high density, non-CFC, foamed in place polyurethane.

	,,			
DIMENSIONAL DATA	1-Section Models	2-Section Models	3-Section Models	
Net capacity cu. ft.	24.2 (686 cu l)	46.0 (1303 cu l)	69.1 (1958 cu l)	
Length - overall in.	29¾ (75.9 cm)	52½ (132.4 cm)	76 ⁵ / ₁₆ (193.8 cm)	
Depth - overall in.	35 (88.8 cm)	35 (88.8 cm)	35 (88.8 cm)	
Depth - over body in.	32 (81.3 cm)	32 (81.3 cm)	32 (81.3 cm)	
Depth - door open 90° in.	57% (146.3 cm)	57% (146.3 cm)	57% (146.3 cm)	
Clear door width in.	21½ (53.6 cm)	21½ (53.6 cm)	21½ (53.6 cm)	
Clear half-door height in.	27½ (69.9 cm)	27½ (69.9 cm)	27½ (69.9 cm)	
Clear full-door height in.	57% (146.3 cm)	57% (146.3 cm)	57% (146.3 cm)	
Height-overall on 6" casters	83¼ (211.5 cm)	83¼ (211.5 cm)	83¼ (211.5 cm)	
No. Standard Shelves	3	6	9	
Shelf area sq. ft.1	18.8 (1.75 sq m)	34.6 (3.21 sq m)	51.9 (4.82 sq m)	
ELECTRICAL DATA				
Voltage	115/60/1	115/60/1	208-230/115/60/1	
Feed wires with Ground	3	3	4	
Full load amperes	9.5	11.2	11.0	
REFRIGERATION DATA				
Refrigerant	R-404A	R-404A	R-404A	
BTU/HR H.P. ²	1930 (½ HP)	2970 (¾ HP)	4710 (1 HP)	
SHIPPING DATA				
Length - crated in.	35 (89 cm)	63 (160 cm)	91 (231 cm)	
Depth - crated in.	43 (109 cm)	43 (109 cm)	43 (109 cm)	
Height - crated in.	83½ (212 cm)	83½ (212 cm)	83½ (212 cm)	
Volume - crated cu. ft.	71 (2011 cu l)	131 (3711 cu l)	189 (5354 cu l)	
Net Wt. lbs.	320 (145 kg)	650 (295 kg)	690 (313 kg)	
Gross Wt. Ibs.	410 (186 kg)	700 (318 kg)	870 (395 kg)	

NOTES

- NOTE: Figures in parentheses reflect metric equivalents.

 1= Figure shown reflects the area of standard shelf compliment plus the additional storage area available on the cabinet bottom
- Based on a 90 degree F ambient and -10 degree F evaporator. For remote data please refer to spec sheet TR35837





3-Section Models equipped with one NEMA L14-20P Plug

REQUIRED CLEARANCES

In order to assure optimum performance, the condensing unit MUST have an adequate supply of air for cooling purposes. Therefore, the operating location must either have a minimum of 12" clearance overhead of the condensing unit or allow for unrestricted air flow at the back of the unit. Clearance of at least 12" above is required in order to perform certain maintenance tasks.

NOTE: When ordering please specify: Voltage, Hinging, Door Size, Options and any ad-

Continued product development may necessitate specification changes without notice. Part No. TR35788 (revised 12/10)

Refrigeration System

A top mounted, self-contained, balanced refrigeration system using R-404A refrigerant is conveniently located behind the one piece louver assembly. It features an easy to clean front facing condenser, thermostatic expansion valve, air-cooled, hermetic compressor, large, high humidity evaporator coil located outside the food zone and a top mounted non-electric condensate evaporator. A 9' cord and plug is provided. Standard operating temperature is 0 to -5°F (all models are -10 degree F capable in up to 90 degree ambient.

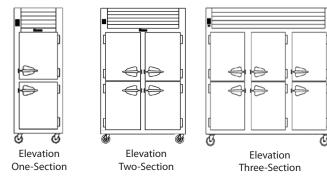
Controller

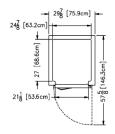
The easy to use water resistant microprocessor control system is supplied standard. It includes a 3-Digit LED Display, and a Fahrenheit or Celsius Temperature Scale Display Capability.

Interior

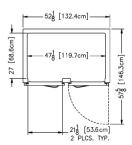
Standard interior arrangements include three (3) epoxy coated wire shelves per section, mounted on shelf pins, installed at the factory. Shelves are full-width, and do not have any large gaps between them requiring the use of "bridge" or "junior shelves." Recommended load limit per shelf should not exceed 225 lbs.

Both a one year parts and labor warranty and a five year compressor warranty (selfcontained models only) are provided standard. An optional 2nd year extended parts and labor warranty is also available.

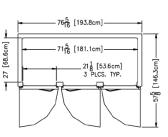




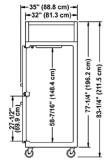




Plan - Two-Section



Plan - Three-Section



Section - All Models

